



Home Furniture



Living Room 2024

Living Room

Page 2 Sofa Page 71 Sofa Bed Page 98 **Casual Seating** Page 139 Corner Table Page 166 Display / Media Units

> Scan for tips on keeping your furniture at its best.

CARE BOOKLET

Page 59 Upmods® Sofas

Page 78 Recliner

Page 99 Coffee Table

Page 165 Chest of Drawers

Page 175 HEC & TV Units



Nebula V3

2

goom interio

 $\overline{\mathbf{1}}$

Click to Purchase 🕽

Download PDF

Harmony V2

Features

- Innovative and ergonomically designed with a high backrest and adjustable headrest.
- Reclines to a maximum position of 105 degrees with noiseless movement for full relaxation of the spine.
- Bluetooth-enabled music system and flexible LED reading lamp.
- Upholstered in cooling polyester fabric that is easy to keep clean.



Measurements

FABRIC

Colour & Material







93cm

Details





Seat Height

46.0

46.0

46.0

Height

93.0

93.0

93.0

Depth

97.5

97.5

97.5

Measurements

All sizes in cm

1 Seater

2 Seater

3 Seater

Width

101.0

166.0

231.0

Features

- Contemporary design ideal for social gatherings and occasions.
- Carefully balanced proportions with special attention to detail and focus on comfort.
- Adjustable headrest and spacious seating.
- The characteristics of a modular lounge with a touch of grandeur.
- Pine wood frame enhances stability of the product, and the metal stiffeners add rigidity to the structure.
- Non-touch areas covered in quilts for a more premium look and feel.

Colour & Material

FABRIC & LEATHERETTE



Details





















174cm





162cm



Modular Concept

Broadway V2

4

goom interio

 $\overline{\mathbf{1}}$

Click to Purchase 📜

Download PDF

Colour & Material

5

Broadway V2 Modular Concept

Measurements







1 Seater

90cm

2 Seater

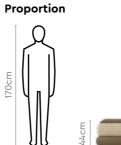


90cm 3 Seater



90cm

Small Corner





Details



1	Mar	CATOR	1		
4	1			1	and
-	-				
			2		2
	-	-	-		-

Features

- Chic modular design that can be configured to your needs. Ideal for media rooms, living rooms, or lounges.
- Everything from the armrests to the individual units can be easily moved around, allowing you to refresh the look of your living space with ease.
- Spacious design that can seat as many people as you want.









Small Corner





Lounge with Armrest

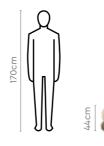


3 Seater

Ottoman

Measurements





Proportion

















134cm





goom interio

Orleans Advance



Features

- Elevated sofa upholstered in pure leather in prominent touch points.
- Designed with special attention to ergonomics.
- solid wood frame with a
- foam, and polyester fibre
- backrest with quilts for

93cm

Proportion



Orlando Plus





2 Seater

Measurements

92cm

182cm

1 Seater

Features

• Pure leather upholstery that stretches and moulds to the shape of the individual frame without sagging, losing form, cracking, or peeling.


- Recron-filled high backrest that supports the entire body along with the shoulder and head for enhanced comfort.
- Soft and luxurious seats emphasized by symmetrical stitching lines exude 3 Seater a sense of premium sophistication.
- Elevated from the ground which facilitates cleaning.
- Excellent craftsmanship with aesthetic piping and rounded soft edges.
- Enhanced longevity owing to Double Webbing - S-spring + Nylon.
- Solid wood frame along with the plywood cross-section offers more rigidity to the sofa.

Colour & Material

PURE LEATHER



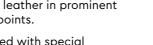




137cm

1 Seater

Measurements



• Understructure made of a

- ergonomic lumbar support.

Colour & Material

COMPOSITE LEATHER













- seating. • Recron-filled armrests and
- plywood cross-section. • S-spring webbing, soft









201cm

Details







7

goom interio

Majesta Plus

With Wing Chair





Features

- Durable and ergonomic statement piece upholstered in pure leather at key touchpoints.
- Clearly visible top grains of leather adds to its aesthetic appeal, with soft foam at armrest and backrest for added comfort.
- Chesterfield design on the backrest lends it a premium, unique look and feel.
- Seasoned solid wood frame and a plywood cross-section in the understructure ensures durability.
- Sturdy rubberwood rounded legs that can easily take heavy loads, giving you the freedom to sit on it as you like without fearing damage.

Colour & Material

PURE LEATHER



1 Seater 2 Seater





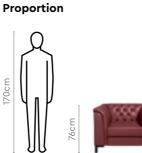
Wing Chair

Measurements

In the set

3 Seater 81.5cm 86cm 205cm

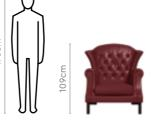
Majesta Plus Sofa Set



1 Seater

84cm

Measurements





2 Seater

Details



Wing Chair



Details

























152cm







Arcbay V2

10

goom interio

 $\overline{\mathbf{1}}$

Download PDF

Bayflow

Features

- A trendy, luxurious sofa with tufted bench seating that adds style to any interior.
- Curvaceous contours in multiple colour options for single or dual-tone schemes.
- Comfortable full back support and panel details in solid wood finish.
- Elevated on cylindrical legs that facilitate easy floor cleaning, everyday.



Colour & Material

Proportion

SYNTHETIC LEATHER

1 Seater 97cm

Measurements

89cm



Details



and the second	- Andrewski	
	1 102	
	1 Cart	
	62	
	1200	



- A stately sofa combining timeless aesthetics, functionality, and finesse.
- Moveable lumbar cushions provide extra, individual lumbar support.
- Business-class-product aesthetics with sweeping arcs, high backrest and soft comfort.
- Back cushions, secured to the backrest with Velcro, are removable for easy cleaning.

Colour & Material

SYNTHETIC LEATHER











2 Seater



Details

Measurements

1 Seater



















Fluffy

12

goom interio

 $\overline{\mathbf{1}}$

Download PDF

Ventura



Features

- The Ventura is a luxurious sofa with a sturdy, solid wood framework, ensuring durability for years to come.
- Comfortable seating with padded armrests and plush cushions invite you to unwind and de-stress. The high backrest engulfs you, allowing you to sink in and relax.
- The tufted detailing adds a touch of elegance and sophistication.
- Combining style and comfort, the sofa is ideal for lounging, napping, entertaining, or movie nights.

Beige

Colour & Material

SYNTHETIC LEATHER

84cm

Measurements

84cm

1 Seater

3 Seater

Details



Proportion

93cm



Details



Measurements

1 Seater

• The Fluffy is a luxurious sofa crafted with durable materials to ensure long-lasting quality.

Features

- Broad, rounded armrests with soft foam seating provide ergonomic comfort, perfect for a quick nap.
- Smooth rounded corners create a safe environment for homes with small children.
- Combines contemporary and classic elements, complementing a variety of interior styles.

Colour & Material

FABRIC



93cm



110cm



2 Seater





















 $\overline{\mathbf{\Lambda}}$

Download PDF



2 Seater



114cm





Cedar

Features

• Distinct-looking mid-back sofa

with a curved backrest and

angular wooden armrests.

Sheesham wood, making it

extremely sturdy and resilient

to insects, fungus, and mold.

• Recron-filled cushions for back

Beige

support, and soft foam for

comfortable seating.

FABRIC + SHEESHAM WOOD

Colour & Material

• Crafted from long-lasting

14

goom interio

 $\overline{\mathbf{1}}$

Click to Purchase 🕽

Download PDF

Doyen Advance



Features

- Sturdy and solid body and frame made from Godrej Interio's exclusive natural wood — Dura-wood.
- Dura-wood is an inherently strong durable wood with a rustic charm, and is specially treated to make it resistant to termites and

Measurements

1 Seater

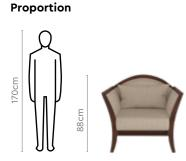
Proportion



Measurements 1 Seater

























SHEESHAM WOOD










- Elevated from the ground













Range of solid wood products



seasonal changes. • Fabric upholstery and classic style.

for easy cleaning.

Colour & Material











wood products



Pair with

Meraki **Coffee Table** →Pg105











goom interio

Vertex V2 Sofa Set





Vertex V2

Click to Purchase

 $\overline{\mathbf{1}}$ Download PDF



Features

- High-back sofa offering firm lumbar support for comfortable upright or casual seating.
- Broad seating space plus longer length of the 3-seater makes it ideal for napping or relaxed lounging.
- A unique and aesthetic armrest, with a wooden panel on top, which doubles up as a coffee table.
- Comes in LH and RH configurations for higher flexibility.

1 Seater 2 Seater







3 Seater



In the set

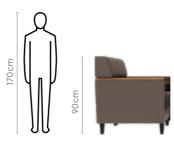




Measurements













Measurements

1 Seater





98cm

2 Seater






3 Seater





Details





goom interio

Living Room / Sofa

Encardo



Features

- Robust rubberwood frame.
- Easy-to-maintain PVC

- management.

Measurements

- upholstery.
- stitching lines.

Colour & Material

PVC

Proportion

3 Seater



Details



Hexa





Features

- Quilted cushions with wooden accents under the armrests add character and charm.
- Recron-filled cushions provide a comfortable sink-in feel with lumbar support.
- Curved, slender armrests with waterfall edges support leaning.
- Easy-to-clean, water-proof upholstery withstands daily use, built to endure.



Measurements








Colour & Material

SYNTHETIC LEATHER





2 Seater

132cm 88cm

- Demarcated seats with clean
- Soft foam for sinking feeling.
- Compact size for space



Cappuccino





1 Seater







2 Seater





69cm



125cm

183cm



goom interio

Dias





Features

- Designed as a solution to meet the work needs of multiple users at home, this range consists of three modules bundled into one package.
- Desk armrest is fixed with a grommet, which allows the power strip cable to escape to the floor to connect with the main power socket in the room.
- Spacious desk of 95 × 30cm, good enough for laptop, desk lamp, mouse, and even a coffee mug.

Colour & Material

FABRIC



In the set

L-Shape Sofa





Bench

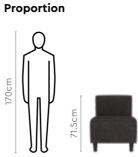
Measurements



Details



Dias Sofa Set





Mini Seat

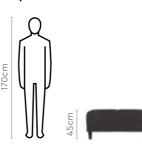
Measurements

53.5cm

Details



Proportion







Details













goom interio

 $\overline{\mathbf{1}}$

Click to Purchase

Download PDF

Jinerio Nx

Features

- Enhanced mid-back sofa with quilted lumbar support and backrest divided into Recron-filled cushioned pockets demarcating the 2and 3- seater sofas.
- Boasting a stylish dual colour upholstery, this sofa is inspired by the British Club style and has a mid-century modern aesthetic and gentle organic curves.
- Ergonomically-designed generous armrests of the sofa with its rounded form provide ample space to rest arms in multiple postures.

Colour & Material

FAB LEATHER (MICROFIBRE)







Details



Opulent Advance

Features

- High quality multi-step specially-treated plywood sofa frame that is termite and bug-resistant.
- Contemporary two-tone PVC upholstery that is cool to touch, abrasion resistant, and easy to maintain.
- Fine craftsmanship reflected in the masterful finish, making it a sofa for artistic minds.
- Stainless steel legs enhance aesthetics and prevent the sofa from rusting.



Colour & Material

SYNTHETIC LEATHER







3 Seater





→Pg106


















1 Seater

Measurements







Proportion





















goom interio

Parto Plus



Features

- Backrest with a horizontal stitch line gives a comfortable cushioned look.
- Compact, contemporary design that leaves enough space for other furniture and is easy to maintain.
- Demarcated seating with special attention to overall finish and details.
- Wood accents add warmth to the aesthetics.

Measurements

1 Seater

86cm

3 Seater



SYNTHETIC LEATHER



Elliptica



245cm

78cm



Measurements

Corner Sofa

1 Seater

Proportion

Features

• The Elliptica is a stylish solution that maximises seating while minimising the floor space taken up by the sofa.

- The elliptical corner seat with a PU matte finish serves as a platform for displaying artefacts and vases.
- Fine craftsmanship with a solid wood frame designed to last and create unforgettable memories.

Colour & Material

SYNTHETIC LEATHER & FABRIC





245cm



Details

78cr 52cm









Details













Smuff V2

goom interio

 $\overline{\mathbf{1}}$

Download PDF

Bobbin[®]

Features

- Crafted with Pinewood obtained from the forests of New Zealand, the frame of the sofa is treated to be knotfree and termite-resistant, increasing its durability.
- From cosy living rooms to large spaces, the versatile design allows for unique styles and corner arrangements.
- Shape of the two-seater is defined by clean and straight lines which allow you to place it in any corner of the house, for seating options beyond the living room.
- Soft and padded edges make for a safe, child-friendly addition to your homes.

Charcoal

Magenta

Colour & Material

FABRIC



Features

- Upholstered in velvet, this elegant design combines comfort and cosiness.
- Colour and design blend easily with any décor.
- Loose back cushions can be shifted to transform the sofa into a spacious day bed.
- Smooth rounded corners create a safe zone for homes with small kids.



VELVET



Measurements

1 Seater













In this set

Meraki



Details



Measurements 1 Seater

82cm



82cm

Details



3 Seater







Coffee Table







Proportion



26









189cm

Imperial

28

goom interio

 $\overline{\mathbf{1}}$

Opulence

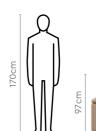


Features

- - 3 Seater

96cm

Proportion



Download PDF



Features

- An inviting combination of aesthetics and comfort, the Imperial sofa has smooth curves, seats with waterfall edges and a wooden finish fascia on the front.
- The sofa has pronounced lumbar support, a high backrest and ergonomically placed cushioned armrests to provide enhanced comfort.
- The sturdy legs elevate the sofa from the ground, allowing ease of cleaning.

Measurements

1 Seater



83.8cm

3 Seater




104.1cm

83.8cm

Colour & Material

SYNTHETIC LEATHER







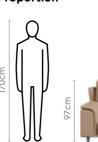


- The high backrest provides good support for you to lean back and relax.
- The curvaceous contours and multiple colour options allow you to choose the perfect style to match your interior décor.
- The cylindrical legs raise the sofa off the ground for easy floor cleaning.

Colour & Material

SYNTHETIC LEATHER











2 Seater



100cm



151cm









goom interio

Paradise

View More	
view More	
Download PDF	$\overline{\mathbf{\tau}}$



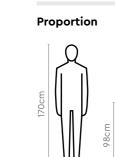
Features

- The Paradise sofa with its soft foam cushions offer a plush and relaxing seating experience.
- The high-backrest provides ergonomic support for your back and body.
- The tufted backrest adds a touch of elegance and sophistication.
- Synthetic leather upholstery is durable and easy to maintain.
- Ideal for entertaining guests or unwinding after a long day.

Colour & Material

SYNTHETIC LEATHER





Measurements

84cm

1 Seater

3 Seater







2 Seater

148cm









84cm



Cheers



Features

- Cheers is a stylish sofa featuring uniquely shaped armrests with design detailing that adds a touch of flair.
- Mid-backrest with fibrepacked, plump back cushions offers support and an extra dose of comfort.
- Durable structure for longlasting performance.
- Easy-to-clean synthetic leather upholstery with a sophisticated sheen, adding
- Elevated ground clearance for easy floor everyday cleaning.

Colour & Material

SYNTHETIC LEATHER

Measurements

1 Seater

- elegance to your space.

Toffee

Camel

86cm

3 Seater



















Lift Up

32

for interio

Amaze

Features

• L-shaped sofa with cooling polyester fabric upholstery.

- Recron-filled back cushions and soft foam elevated seating for added comfort.
- Interchangeable chaise for flexible styling.
- Snap fit for minimum assembly time.

Colour & Material

FABRIC

Proportion



Pair with Harmony Coffee Table →Pg110

87cm

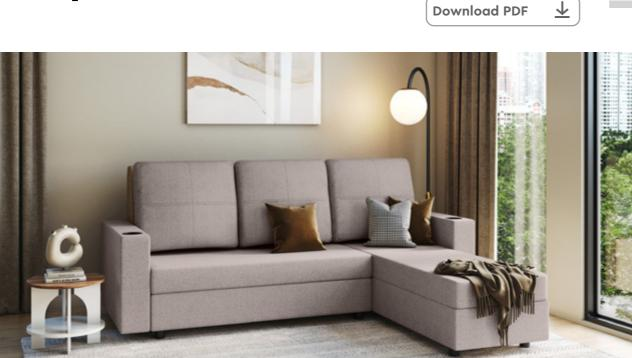
Measurements

150cm

68.5cm

Details





Features

- The Lift Up's innovative design with a lift-up mechanism that has storage space inside. An ideal space-saving solution.
- Portable, self-supporting back cushions allow custom sofa configuration.
- The hidden storage compartment for blankets, pillows, and other items keeps the living space clutter-free.
- Can be used as a lounger for watching movies or relaxing after a long day.
- Enjoy drinks with convenient cup holders on the armrests.

Colour & Material

FABRIC



Measurements



Details















goom interio

Living Room / Sofa

Plenta





Features

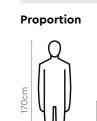
- The Plenta L-shaped sofa is the perfect solution for space management, bringing style and comfort.
- Luxurious sinking feeling with soft foam upholstered in soothing fabric.
- Mid-backrest ensure shoulders are well-supported. Broad armrest promotes ergonomic seating posture.
- The solid pinewood structure adds robustness and longevity.



Colour & Material

SYNTHETIC LEATHER & FABRIC

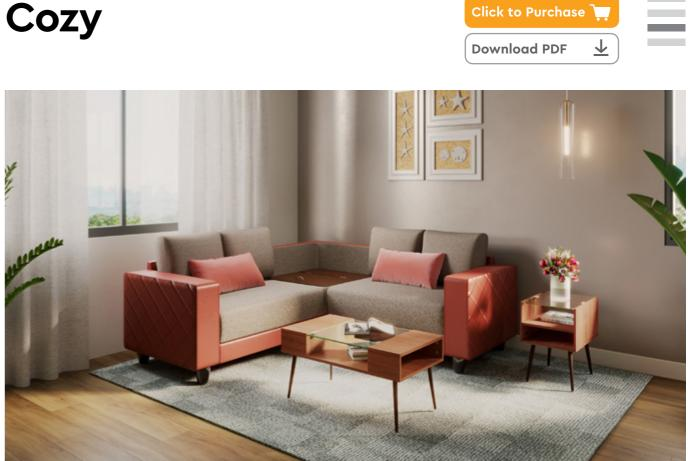




Measurements







Features

Measurements

- The Cozy sofa is a space-saving solution, elevating your living space with its cosy vibes.
- Recron-filled pillows and soft foam seats, upholstered in fabric, provide ultimate comfort.
- The lift-up corner storage is handy for storing books, snacks, or clutter.
- Solid wood frame and quality materials ensure long-lasting value for users.



Colour & Material

SYNTHETIC LEATHER & FABRIC

Proportion









Details





Orbit

36

for interio

 $\overline{\mathbf{1}}$

Click to Purchase 📜

Download PDF

Monarch



Features

- Seasoned solid wood frame having undergone multi-step treatment for protection against termites and bugs.
- High quality synthetic leather upholstery that can be easily cleaned using only a piece of cloth.
- Upholstery that is resistant to cracking and fading, making it a durable addition to your space.
- High backrest and spacious seating designed ergonomically for enhanced shoulder and neck support.

Colour & Material

LEATHERETTE

Burgundy Black

Measurements

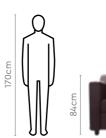
- 1 Seater
- 3 Seater

81cm



81cm

Proportion





Features

- Surface space can be used as a dock for living room utilities and décor objects.
- Partitioned seat and backrest with accentuated lumbar support area, makes the sofa appear broad while occupying a small footprint.
- Ergonomically designed high backrest and seating offers firm lumbar support, facilitating comfortable upright or casual seating.







Colour & Material



Proportion

Measurements















171cm

Details





Bevelark

38

goom interio

 $\overline{\mathbf{h}}$

Click to Purchase

Download PDF

Rejoice



Features

- Sturdy framework made of solid wood for greater longevity.
- Generously cushioned backrest with rounded armrests for comfort seating.
- Tufting at the back adds to the aesthetics.
- Low maintenance synthetic leather upholstery that is easy to clean.

Measurements

1 Seater





Colour & Material

SYNTHETIC LEATHER



Coffee Brown

Proportion







Features

- Minimal, angular backrest meets eye-catching plump seating with generous back that let you lounge with a bit of support.
- Sturdy understructure made of pinewood with plywood cross-section.
- Family-friendly fabric upholstery makes it a good addition to homes with kids and pets.

Measurements



79cm





Colour & Material

SYNTHETIC LEATHER





1 Seater





88.5cm











3 Seater





2 Seater





goom interio

Rewind





Features

- Aesthetically pleasing, mid-back designer backrest with tufts and clean stitching.
- Rounded armrests with soft foam seating provide ergonomic comfort.
- Easy-to-clean synthetic leather or fabric for the cool touch and feel.

Colour & Material

FABRIC



SYNTHETIC LEATHER





1 Seater

2 Seater



3 Seater





* * * *

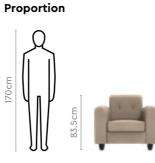


4 4









1 Seater

Measurements

2 Seater



80cm

127.5cm

3 Seater



175cm





Rewind Sofa Set

83.5c

















goom interio

 $\overline{\mathbf{1}}$

Click to Purchase

Download PDF

Highrolla®

Features

- A perfect solution to all types of seating needs.
- Console is deep enough to store books, remotes, laptop bags etc.
- 100% polyester fabric with natural linen-like appearance.
- Saves space plus offers flexibility. Use modular units in various configurations, as a single corner piece or as combined units for more seating.



Colour & Material





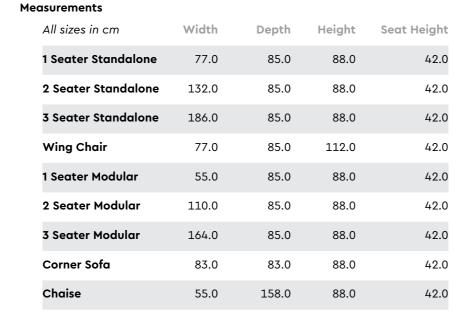
Grey

MTO Swatches



Purple

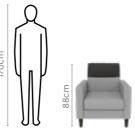
Haze





Highrolla®



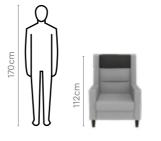


1 Seater Standalone

77cm

Measurements

Proportion



2 Seater Standalone

132cm

3 Seater Standalone




186cm

Wing Chair



Details













Flight

goom interio

 $\overline{\mathbf{1}}$

Click to Purchase

Download PDF

Living Room / Sofa

45

Flight Sofa Set









10:0-1

3 Seater

In the set

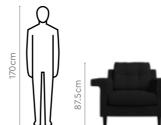
1 Seater





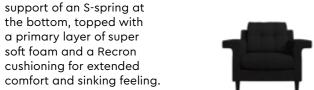








2 Seater



• Recron foam in the back cushion lends superior support every single time.

• Seating combines the

Features

- The vibrant colour combination and fine fabric upholstery makes it an enviable addition to your living room.
- Combination of pinewood and plywood lends a durable frame structure, with plywood's resistance to moisture and termites, plus the thick knot-free robustness of pinewood.











Colosseum V2

46

goom interio

 $\overline{\mathbf{\Lambda}}$

Click to Purchase 📜

Download PDF

Grandiose



Features

- A minimal and sleek sofa with visible stitching lines that create a clean, streamlined look.
- The solid wood structure makes it a sturdy and durable addition to your living room.
- It is elevated from the ground, allowing for easy cleaning underneath. The synthetic leather upholstery is quite easy to maintain.
- This mid-back sofa has a soft foam seating and ergonomic armrests that provide enhanced comfort.

Black

Colour & Material

SYNTHETIC LEATHER

Details



81.3cm

Measurements

81.3cm

3 Seater

1 Seater



Features

- Smooth rounded flow back with firm support aiding upright or casual seating.
- Broad seating space and longer length of the 3-seater makes it an ideal place for napping or relaxed lounging.
- Rounded corners make the space friendly and inviting.
- Two-level matte membrane display surface on the corner junction serves as a generous docking area for books, gadgets, décor etc.

Colour & Material

FABRIC



Measurements

2 Seater



3 Seater

Corner Unit















goom interio

Zompy Advance

Click to Purchase 🧎
Download PDF



Features

- Fine craftsmanship with pinewood understructure.
- Attractive form with sleek, soft, waterfall edge armrests.
- Soft seat and back cushions with fabric upholstery that allows skin to breathe.



In the set









Dark Brown

Colour & Material

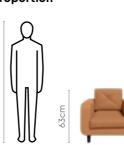
FABRIC

Pair with Meraki **Coffee Table**





Zompy Advance Sofa Set



1 Seater Standalone

3 Seater Standalone



2 Seater LHS (same for RHS)

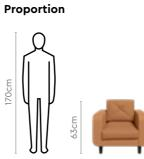


Corner Unit



Details





76cm

Measurements











2 Seater Standalone









3 Seater LHS (same for RHS)



Chaise







goom interio

Living Room / Sofa





Features

- Comfortable and stylish, the Glee sofa's compact and contemporary design leaves enough space for other furniture in your living room.
- Generously cushioned backrest and rounded armrests create a relaxing
- leather upholstery is easy to maintain, in everyday life.

Measurements

- - 96cm

3 Seater



96cm

Details



Vespera





Features

- The Vespera sofa's foam-filled cushions provide a soft and plush seating experience.
- Versatile design allows for multiple configurations, making it easy to customise the sofa to fit your space and preferences.
- Ideal for watching TV, playing games, or socializing with friends and family.

Pebble &

Peanut &

Black

Black

Colour & Material

SYNTHETIC LEATHER

1 Seater

Measurements















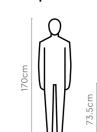






2 Seater

Proportion

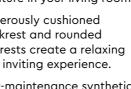




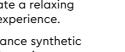


134cm

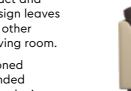


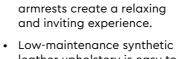












Colour & Material













77cm





120cm

169cm



goom interio

Supreme

Features

- A combination of geometrical yet curvilinear design, with excellent fit, finish, and aesthetics.
- Solid rounded armrest facilitating good body posture while sitting.
- Stylish details such as wrinkle at armrest along with buttons.
- Mid-backrest providing enhanced ergonomic comfort.



Measurements

1 Seater



3 Seater



Details



Aspire



2 Seater

128cm



Features

- The Aspire sofa's mid-back designer backrest with tufts and clean stitching creates a visually appealing and modern look.
- Rounded armrests and soft foam seating offer ultimate relaxation and ergonomic support for working on your laptop or chilling.
- Upholstery in high-quality fabric provides an enjoyable experience for years to come.

Measurements







Colour & Material

FABRIC



Details



SYNTHETIC LEATHER







FABRIC

Proportion









goom interio

Pangram

Click to Purchase	
Download PDF	$\overline{\mathbf{h}}$



Features

- The Pangram features dual-toned sofas designed to become the focal point of your living space.
- Multiple configurations allow custom layouts.
- Upholstered in durable fabric, foam-filled for comfort. • Centre and corner tables with elegant wood accents provide ample surface

area and concealed compartments for storage.

In the set

- 1 Seater Standalone
- 2 Seater Standalone



3 Seater Standalone



Colour & Material

FABRIC



L Shape Sofa

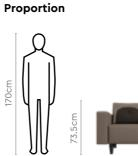


Pair with





Pangram Sofa Set



1 Seater Standalone

Measurements

2 Seater Standalone

77cm



3 Seater Standalone





Details









Coffee Table















2 Seater RH (same for LH)



3 Seater RH (same for LH)





Corner Table

36.2cm





goom interio







Features

- The Suez offers 1-, 2-, and 3-seater options upholstered in luxe tobac-coloured synthetic leather and premium brown fabric for creating stunning single or dual-toned layouts.
- Optional armrests offer continuous support from the mid-backrest to the wide, angular armrests.
- Plush cushioning, tufted backrest, and ottoman enhance the aesthetics and comfort.

Colour & Material

SYNTHETIC LEATHER & FABRIC



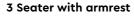
In the set 1 Seater





3 Seater



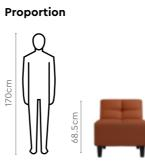








Suez Sofa Set





Measurements

3 Seater



Ottoman



Details











3 Seater with armrest







goom interio





Features

- A sleek sofa with a streamlined silhouette and boxy flair, the Tyrant is built to endure with a solid wood framework.The squarepadded backrest enhances the overall aesthetics.
- Soft, resilient foam provides • comfort while the midbackrest offers ergonomic support. Synthetic leather upholstery is easy to maintain.

Colour & Material

SYNTHETIC LEATHER



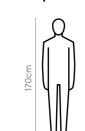
Measurements




3 Seater



Proportion







Upmods[®]. Upgradable. Modular.

Upmods[®] is our new furniture range designed for easy customisation. With multiple size options and the ability to upgrade and refurbish over time, it's a practical choice that can grow with your needs and preferences.



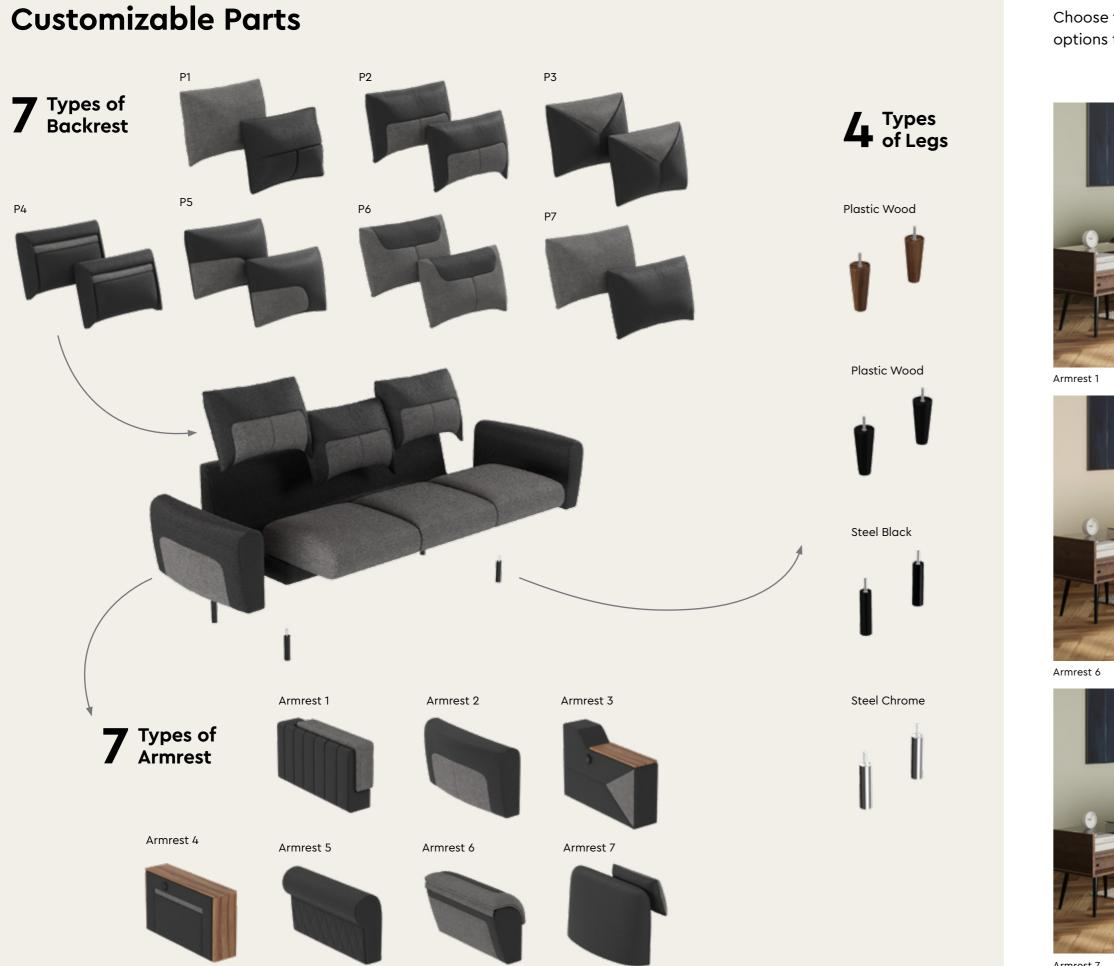
Upmods[®] Sofas. Comfort that keeps up with your life.

The Upmods[®] sofa is a complete solution for living spaces, with many options for size, colours, configurations and customizable parts. This allows the sofas to transform completely from one version to another to suit changing tastes and requirements over time.





There are multiple options available for armrests, each optimised for different ergonomic and functional requirements. For example the one pictured is equipped with storage and a built-in micro USB port.







Choose from different armrest and backrest options to best suit your taste.







ant intaria

65

64	Goor int	erio	Upmods [®] Sofas
	View More Download PDF	\rightarrow	
	5 Seater with Corner Storage		5 Seater with Corner Storage
m 	27.5cm 197cm 81cm	197cm 81cm	27.5cm 197cm 81cm
	Segter with Corper Segt		5 Seater with Corner Seat
cm	27.5cm 197cm 62.5cm		27.5cm 197cm 62.5cm
197cm 62.5cm	28.5cm	197cm 62.5cm	28.5cm





3 Seater





3 Seater



Ottoman

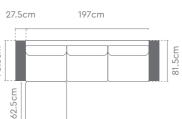




3 Seater with Ottoman

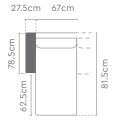
78.5cr

2





3 Seater with XL Ottoman Cushion



goom interio

Upmods[®] Sofas

67

Armrest 1

82cm

Armrest 5

80.5cm


18.5cm

27.5cm

Height

Depth

Upmods [®] Sofas	66		gove interio	Upmods [®] Sofas
Configurati	ions		wnload PDF \checkmark	Armrest Types
2 Seater		2 Seater + Chaise		
2 Seater	2 Seater with XL Cushion	2 Seater with Chaise		
27.5cm 132cm	27.5cm 197cm	27.5cm 99.5cm	197cm	Armrest 4
78.5cm	78.5cm	78.5cm	81.5cm	78.5cm 21.5cm
		Chaise	1 Seater	Measurements
				All sizes in cm
			CP-	Armrest 1
				Armrest 2
				Armrest 3
2 Seater with Ottoman	2 Seater with XL Ottoman Cushion 27.5cm 67cm 132cm	Chaise Standalone 27.5cm 99.5cm	1 Seater 27.5cm 67cm	Armrest 4
		27.3cm 77.3cm		Armrest 5







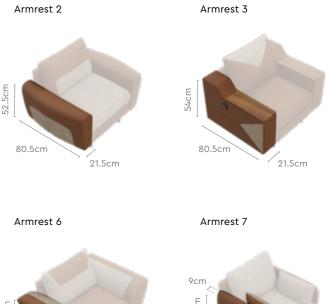


Armrest 1	18.5	82.0	48.0
Armrest 2	21.5	80.5	52.5
Armrest 3	21.5	80.5	54.0
Armrest 4	21.5	78.5	44.5
Armrest 5	27.5	80.5	51.0
Armrest 6	27.5	80.5	50.5
Armrest 7	20.0	80.5	46.5

Width

Armrest 3 and Armrest 4 are equipped with storage space.









Armrest 3



Armrest 4



Single Tone

Dual Tone: Fabric + Leather

Fabric









Truffle



Khaki

Camel

Chocolate





Purple



Forest





Leather

Beige







Marine Blue



Charcoal



Black



Beige + Khaki





Toffee + Tuffle

Beige + Purple

Charcoal + Camel

Beige + Forest





Toffee + Chocolate

Charcoal + Ash

Marine Blue + Blue



Black + Anthracite

















Colour & Material

FABRIC



Ash



Black



Truffle



Purple



Forest



Anthracite



Khaki



Chocolate



Camel



Blue

LEATHER





Marine Blue



Black



Toffee



Charcoal

Legend

70

form interio

 $\overline{\mathbf{1}}$

Download PDF

Tranquil



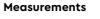
Features

- The spacious design of the Tranquil L-shaped sofa bed has ample seating for family gatherings and social events.
- High-quality upholstery brings both luxury and comfort to your seating experience.
- Can be transformed into a bed at the touch of a button for personalized comfort.
- The armrests have pockets to store magazines or papers within reach.
- Stylish and modern design with neutral tones complements a variety of interior styles.

Fab Brown

Colour & Material

FABRIC



101cm

Colour & Material

Features

• An inviting combination of

simplicity and luxury, the

Legend sofa adds strong

• Mid-backrest, broad

armrests, long-lasting,

continual comfort and

free, easy movement.

resilient cushions provide

ergonomic support. Legs are

fitted with bushes for scratch-

character to any living space

with its crisp, angular lines.

SYNTHETIC LEATHER



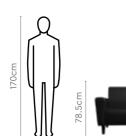
Measurements



3 Seater



Proportion



Details



Details















goom interio

 $\overline{\mathbf{1}}$

Cubicon

Features

- Multi-functional and multi-utility with storage; assemble into a three-seater sofa + L-shaped sofa + sixseater sofa + day bed.
- Portable, self-supporting back cushions and soft foam mattresses with uniform thickness for superior sleeping comfort.
- Dual safety latch in bed mode for stationary unit, and hidden storage with detachable felt fabric cover.
- Smooth pull out mechanism for transformation from sofa to bed and vice versa, which is noiseless and easy.
- Excellent space management, as the sofa can be turned into two separate beds.

Colour & Material

FABRIC

Proportion









Purple



- Dark Grey
- Details

Measurements Sofa





Sofa

Denim Dark Grey



Details





Attix

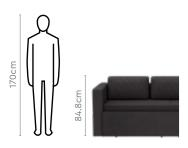
Features

- Designed to provide a superior experience both as a sofa and as a bed, with unique side storage which inspired the name Attix.
- Multi-use storage units with soft-closing hinges.
- Easy pullout mechanism to convert into a bed by pulling out the bottom drawer. Flip the top part of the quality sofa seat mattress onto the hidden shallow storage.
- Special anti-stain polyester • fabric upholstery, soft topper foams, and quilted details for enhanced comfort.
- Wedge-shaped mobile backrests with firm support.

Colour & Material

FABRIC

Proportion






Measurements

Bed

98.4cm

175.1cm





Download PDF

Click to Purchase











Transpose®

Features

- Premium comfort plus a functional sofa-cum-bed without compromising on the aesthetics.
- Upholstered sofa that transforms into a bed easily and has ample storage space, a perfect solution for city dwellers.
- Contemporary looks and well-engineered functionality, it gives value for money considering the spaces it occupies.

Colour & Material

FABRIC

Proportion





goom interio





Measurements

Sofa



200cm

104.5cm







Indulge

Features

- The Indulge sofa combines style and functionality.
- Backrest and armrests adjust to preferred position for maximum comfort.
- Sofa transforms into a bed for a comfortable night's sleep.
- Fab leather upholstery gives a cool sensation.
- Hidden storage compartment to store blankets, pillows, or other items.
- Powder-coated metal understructure and highquality foam layers ensure long-lasting enjoyment.

Measurements

FAB LEATHER (MICROFIBRE)



Colour & Material

Proportion





Sofa

90cm





Details

















goom interio

 $\overline{\mathbf{1}}$

Click to Purchase 📜

Download PDF

Twogether

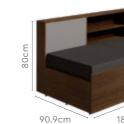
Features

- Modern, minimalistic diwan-cum-bed suitable for evolving urban lifestyles.
- The system effortlessly pulls out rollers. Magnets keep a closed pull-out storage system in place.
- Large ledge for display items and 3 utility shelves for storing knick-knacks.
- Metal frame skeletal structure for durability.
- Twin drawer storage below the second mattress stows clutter away.









Measurements

Sofa

FABRIC

Colour & Material





Details



Windsor

Features

- An innovative solution with storage for compact space, and living rooms.
- Transformation from sofa to bed or bed to sofa is smooth, safe, and requires only a light pull, making it kids- or elder-friendly.
- Added functionality of storage beneath the seat.
- Armrest can be adjusted by in-built click-clack mechanism for casual or formal seating.

Colour & Material

FABRIC

Brown



Measurements

All sizes in cm	Width	Depth	Height	Seat Height
Sofa	200.0	98.0	86.0	42.0
Bed	200.0	140.0	42.0	-



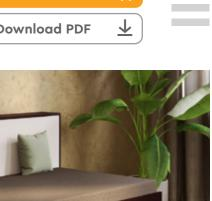
Proportion







Click to Purchase









goom interio

 $\overline{\mathbf{1}}$

Download PDF

Luster

Features

- The L-shaped design of the Luster recliner offers more seating than most recliners, creating an inviting social space.
- Easily adjust the motorized recliner with the touch of a button for maximum reclining comfort.
- All the backrests and headrests are adjustable, allowing for personalised comfort and convenience.
- Upholstered in premium synthetic leather, providing a luxurious and durable seating surface.
- The spacious design is ideal for watching sports or socialising with friends and family.

Colour & Material

SYNTHETIC LEATHER

Proportion

Granite

Measurements

88cm

Details



Features • Tunin is a configurable

Tunin

- recliner with ample seating, ideal for relaxing with family and friends.
- The smooth motorized reclining mechanism operated through a touch button allows you to adjust for maximum comfort.
- Convenient mobile charging ports and storage compartments on armrests keep belongings organised and within reach.
- Extend the leg rest for added comfort and support.
- Spacious and comfortable seating to watch TV, play games, or unwind.

Colour & Material

SYNTHETIC LEATHER & FABRIC



2 Seater

94cm

Measurements



188cm

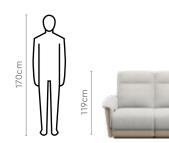
3 Seater with LH Console



2 Seater With LH Chaise



Details



Proportion















goom interio

Spark



Features

- with the sleek and luxurious Spark recliner.
- padding, high back support and wide seating offer an indulgent seating experience.
- equipped with coffee holders.
- movie nights, or a makeshift bed for overnight guests.





Swing

Features

- The Swing recliner's contemporary design with elegant lines and recliner functionality offers both comfort and style.
- Upholstered with superior finishing in a cool-to-touch polyester fabric with soft foam.
- Ergonomically designed with a high backrest and lumbar support that allows you to sink in and relax. Both armrests include storage space.
- Adjustable reclining operated through a touch button allows you to find a position for maximum comfort.
- Enjoy a gentle rocking motion and swivel functionality for added versatility.

Colour & Material

FABRIC



1 Seater

105cm



Proportion





 $\overline{\mathbf{1}}$ Download PDF



Measurements

• Elevate your living space

- Top-grain leather, plush
- A touch of a button at both ends allows you to adjust the recliner to your preferred position for maximum comfort.
- Features extendable armrests
- Great for family gatherings,









Measurements



1 Seater























Revive

• Top-grain soft leather

level of comfort.

upholstery for increased

• Motorised recline function to provide smooth and

seamless experience.

• Additional cushions for

extra lumbar support.

Features

82

from interio

Nelson

Features

- Power-controlled hugger mechanism reclining into any position with touch buttons near armrest for personalised comfort.
- Effortless and noiseless movement from upright to fully reclined. Go from 90° to 160° angle within seconds.
- Stable base due to metal reclining mechanism which is powder-coated, ensuring robust support and longevity.
- Soft foam in seat and backrest, upholstered with superior finishing, in a cool-to-touch polyester fabric.
- Ergonomically designed with high backrest and head support for optimal spine relaxation.

Colour & Material

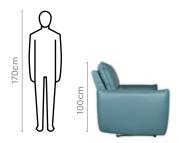
POLYESTER FABRIC





80.5cm

Proportion







Proportion



View More \rightarrow Download PDF \checkmark

Height

100.0

100.0

Seat Height

50.0

50.0



Depth

92.0

92.0

Width

96.0

157.0

Colour & Material

LEATHER



Blue

All sizes in cm 1 Seater 2 Seater









Alantra

84

goom interio

Clermont



Features

- Smooth and noiseless reclining mechanism which can be adjusted at any angle as per the requirement of the user. The maximum reclining inclination is 140 degrees.
- Composite leather upholstery, pure leather at touchpoints and synthetic leather at nontouchpoints, making it highly durable, breathable, and aesthetically appealing.
- mechanism in one-seater adds to the functionality.

Colour & Material

COMPOSITE LEATHER



Features

- Composite leather upholstery with pure leather at touchpoints and synthetic leather at nontouchpoints, making this sofa highly durable, breathable, and aesthetically appealing.
- Smooth and noiseless reclining mechanism which can be adjusted at any angle as per the requirement of the user.
- The maximum reclining inclination is 140 degrees.
- Rocking and swivel mechanism in the one-seater adds to the functionality.
- Embedded coffee table in the three-seater for Home Theatre experience.

Colour & Material









106cm





86cm

Measurements

86cm

3 Seater

1 Seater



Proportion





Click to Purchase 📜 $\overline{\mathbf{\Lambda}}$ Download PDF









• Rocking and swivel















Parana

for interio

 $\overline{\mathbf{1}}$

Download PDF

Missouri



Features

- Measurements
- Missouri is a comfortable and stylish L shaped recliner with a chaise and enhanced lumbar support, perfect for relaxing at any time of the day.
- Upholstered with genuine leather at touch points in a lush olive green colour.
- It has an integrated footrest and easy-to-use touch buttons. The backrest can be adjusted anywhere between 110° to 134° for comfort. It also has a USB port for charging devices.



Colour & Material

GENUINE + SYNTHETIC LEATHER



Details


Details

GENUINE + SYNTHETIC LEATHER

Colour & Material







Measurements

259cm

Features

- Parana is an L shaped recliner with a chaise for relaxed lounging. The sleek curved armrests and soft foam seating with waterfall edges add to its sophisticated look.
- Upholstered in genuine leather at touch points, the seats feature high backrests that provide better head support and let you sink in comfortably.
- The smooth noiseless reclining mechanism can be easily operated and includes an integrated footrest.



THE OWNER WHEN

_











Solitaire

88

goom interio

 $\overline{\mathbf{1}}$

Download PDF

Living Room / Recliner

Volga

Features

- Surrender to the luxurious embrace of the Volga, crafted for ultimate comfort that's built to last.
- Genuine leather touchpoints age beautifully over time. Adjustable head and neck support. Rock and swivel motion add a soothing element.
- Noiseless transition from an upright to a reclined position in seconds with the touch of a button.
- Strong plywood and Pine wood frame with a sturdy metal reclining mechanism ensure durability.
- Built-in USB ensures devices stay powered up.

Cappuccino

Colour & Material



Measurements **GENUINE + SYNTHETIC LEATHER**





158cm

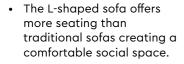
Details





Features

Measurements



- Recliners at both ends are • great for movie nights, family gatherings, or makeshift beds for overnight guests.
- Zero-gravity position in recliners relaxes the back and neck and eases tension.



Colour & Material

Details





Proportion











Swivel Mechanism





Indus

90

goom interio

 $\overline{\mathbf{1}}$

Sumo V2

Features

- · Contemporary design with elegant lines and recliner functionality across all units.
- Wide armrests, especially in the two-seater, with each end having adequate space to rest your arm as you hold a beverage or a small bowl of food.
- All units have generous seating, ensuring that there is plenty of room to move as you sit.
- S-spring suspension system built in the base frame for a bouncy feel.
- Comes with an integrated coffee table.

FAB LEATHER (MICROFIBRE)

3 Seater



91.5cm

Details



Features

- A luxurious and comfortable recliner with a high backrest and soft foam seating that lets you sink in and relax.
- The reclining mechanism is smooth, noiseless and can be adjusted anywhere between 105° to 134° for the best inclination according to your preference.
- It includes an integrated footrest that can be operated easily with a handle.
- Upholstered in genuine leather at touchpoints, which provides increased durabilty and resistance to wear and tear.



Colour & Material

GENUINE + SYNTHETIC LEATHER



Measurements

1 Seater



91cm



2 Seater



153cm

85cm

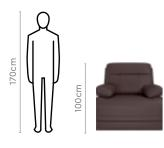




85cm

Details







Colour & Material








Proportion



















2 Seater



97cm



157.5cm









goom interio

 $\overline{\mathbf{1}}$

Download PDF

Alpine

Features

- The Alpine recliner melts tension away with generously padded cushions filled with soft conjugated polyester fibre that cradle your body from head to toe.
- The high backrest, enhanced head and lumbar support relieve pressure points.
- Smooth, manual recline allows you to find your perfect position from 105 to 135 degrees.
- Luxurious and durable with high-quality abrasionresistant upholstery and a long-lasting reclining mechanism.
- Transforms any space into a personal oasis of relaxation.

Colour & Material

Measurements 1 Seater

3 Seater

Details



Nurest

Features

- The Nurest's stylish design and top-grain soft leather upholstery provide an indulgent seating experience.
- The recline function adjusts to preferred position, allowing you to relax and unwind after a long day.
- The modern design complements a variety of interior styles.
- Binge watch shows or curl up with a book and enjoy a moment of peace and quiet.



Colour & Material

SYNTHETIC LEATHER / MICROFIBRE









98cm



2 Seater

3 Seater



80cm

Measurements

1 Seater





Tan & Peanut

(Microfibre)



Proportion









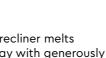








Proportion











2 Seater



83cm



137cm

goom interio

 $\overline{\mathbf{1}}$

Download PDF

Milos

Features

- Blending style with comfort, the Milos recliner transforms your living space into a cosy retreat.
- Wide seating, plush cushions, ergonomic design wrap you in softness.
- It is a push back recliner equipped with a full back massager for added relaxation.
- Combines synthetic upholstery for breathability and pure leather at touchpoints for durability.
- Ideal for lounging, watching movies, or enjoying quiet moments.

GENUINE + SYNTHETIC LEATHER

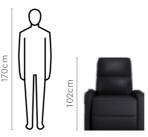
Colour & Material

87.5cm

Cream

Black

Proportion



Details





1 Seater

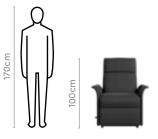
Measurements







Proportion









Elbe

Features

- Elbe is a power control recliner with a touch button near the armrest for personalised comfort.
- Easy and noiseless transition from upright to fully reclined position, achieving a 90° to 160° angle in seconds.
- The metal reclining mechanism forms a robust base, ensuring sturdy support and lasting durability.
- Premium cushioning in seat and backrest, upholstered with a superior finish of breathable and durable polyester fabric.

Colour & Material

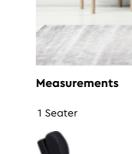
FABRIC



































• The Ebb recliner's sleek

seating experience.

or reading.

disturbing others.

a stable base.

• Power-controlled recliner function allows you to find

a comfortable position,

watching TV, on your laptop,

• Transition from upright to fully

reclined in seconds without

• The powder-coated metal reclining mechanism ensures

design and high-quality fabric

upholstery provide a luxurious

Ebb

Features

goom interio

Scout

Features

- The Scout recliner provides ultimate relaxation with comfortable seating and high-quality synthetic leather upholstery.
- Sectioned backrest and manual push-back mechanism allow smooth transition to a fully reclined position.
- Ergonomic design



Measurements

1 Seater





enhances your relaxation, watching TV or snoozing.

Colour & Material

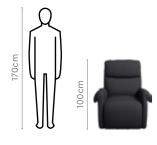
SYNTHETIC LEATHER



Black

87.5cm

Proportion





Colour & Material

FABRIC

Fab Black

1 Seater

90cm

Details

Measurements





84cm


Proportion



Details







96













Trapeza Easy Chair

goom interio

Download PDF

 $\overline{\mathbf{1}}$

Alice

Features

- Simple yet sleek design that can complement the existing décor of your living space, and blend well with your choice of sofas and couches.
- Easy access shelf neatly tucks away all your essential titbits like magazines and board games, and maintains the aesthetic of your room.
- Smooth and neat finish facilitates easy cleaning and everyday maintenance.



Measurements



65cm



Features

• The eye-catching round chair is uniquely designed with bent plywood.

- The curved backrest with padded foam cradles the body for comfort seating.
- Strong, stable structure of rubberwood for creating enduring memories.
- High-gloss finish on wood gives it an extra-classy look.



Measurements



66.5cm



59.0cm

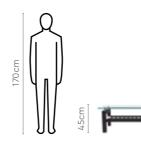


Colour & Material




WOOD

Proportion



Details



Colour & Material

FABRIC & WOOD

















goom interio

Download PDF

Bloom

Features

- Rubberwood understructure with a 12mm tempered glass top.
- MS sheet at the base, with a laser-cut floral design, can be used as a display shelf.
- Clean minimal lines make the Bloom table, a versatile piece that can fit into many settings without overpowering the space.

Colour & Material

Walnut

WOOD



Measurements



60cm

Acura


Features

- Ultra-modern combination of wood and glass, specifically shaped and engineered to give it stability. Now, your drinks won't spill as easily in case of accidental tugs and yanks.
- The Wenge finish of the coffee table is done with utmost care, making it a posh addition to your space.
- Has multiple compartments to store books, magazines, or place décor items. A hidden compartment within can be used to store utility bills and keys.
- Good ground clearance enables easy cleaning.



Colour & Material

WOOD



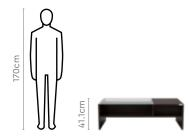
59.4cm


Measurements

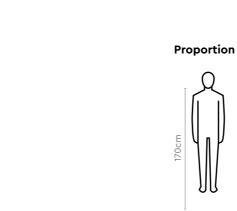


120.2cm

Proportion











 $\overline{\mathbf{\Lambda}}$













Caferia

• A bold coffee table with a

• The base material is made of

• UV-cured stainless steel disc

fibreglass which has an added

advantage of being rust-free.

affixed to the understructure.

distinctly sculptural appearance.

Features

102

goom interio

Dual

Features

- Modern enough to give an edge, and subtle enough to blend in seamlessly with modern or traditional décor styles.
- Crafted with a notch for opening, the drawer is free of protruding handles giving clearance for other furniture.
- Comes with a three-level storage to accommodate a variety of items and utilities.
- Drawer can be opened from both ends, eliminating the need for awkward shuffling or reaching across the table.
- Unlike wood, the fuss-free glass top makes it easy to wipe away any spills without causing any damage to the aesthetics.

Wenge

Colour & Material

WOOD

Measurements



44.4cm



Red Black

Colour & Material

FIBREGLASS



Width

124.0

Details

Measurements

All sizes in cm

Coffee Table











Height

42.0

Depth

57.0









90.4cm



• Distinct, sculptural design

your living space.

• UV-cured stainless steel

disc holds the top and understructure together,

doesn't topple easily.

the long term.

ensuring a clean, durable

• Made from fibreglass, there

is no worry of rust or decay,

making it a good choice for

bond and balanced core that

that adds a modish touch to

Gayle

Features

104

goom interio

 $\overline{\mathbf{\Lambda}}$


Click to Purchase 📜

Download PDF

Meraki

Features

- Rectangular contemporary unit in a solid finish that can pair well with the rest of your furniture, regardless of the style of your home.
- Added storage with two open shelves, a closed wide shelf with a white cover, and a big closed shelf.
- Due to the knockdown construction, it is easy to assemble and disassemble.
- Easy-to-access storage, with shelves that are accessible from both sides.



Measurements

FIBREGLASS

Colour & Material







60cm



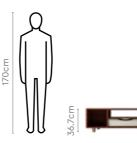
ENGINEERED WOOD





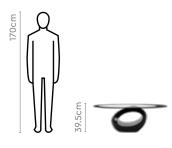
60cm

Proportion















110cm









Details









Pair with



Meraki Corner Table →Pg142

goom interio

Download PDF

DIRH Range of solid wood products

 $\overline{\mathbf{\Lambda}}$

Splenda Pro

Features

- Simple is better. It is especially true for this table which stands out due to its simplicity, making for a pleasant addition.
- There is nothing more fitting than a coffee table in a cappuccino colour. It catches the eye in any space.
- Rubberwood is not only a good-looking option, but it also has a high resistance to termites and molds, prolonging the table's lifespan.
- The strength of a table is dictated by its frame. The strong wood frame of this table allows it to withstand rough usage.

Measurements

RUBBERWOOD

Proportion

Colour & Material

Cappuccino



131.0cm **Opulent Plus Coffee Table**

Measurements

Opulent Coffee Table



70.0cm

In this set

Opulent Advance Sofa →Pg22



145.0cm



Opulent Advance Media Unit →Pg166



Opulent Advance

Features

- Sturdy Sheesham wood frame, solid wooden legs, and tempered glass top.
- Luxurious aesthetic that is neatly lined with the form and shape of the table.
- Versatile glass top in a neutral colour and contrasting darker legs in walnut shade.
- Easy to maintain, with ground clearance for cleaning.
- 2 additional drawers that let you keep small accessories handy.

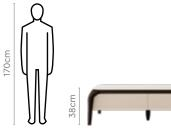


Colour & Material

SHEESHAM WOOD



Proportion





















goom interio

 $\overline{\mathbf{\Lambda}}$

Click to Purchase 📜

Download PDF

Skyline

Features

- Made of durable toughened glass, it flaunts a robust structure with a loadbearing capacity of 40 kgs.
- Inspired by a love for simplicity and the orient, this beautiful piece comes with a side display niche as well as with open storage.
- With its smooth and neat finish, the Skyline Coffee Table is easy to clean and requires low maintenance.
- Due to the knockdown construction, it's easy to assemble and disassemble.

Colour & Material

ENGINEERED WOOD

Black

Measurements

Coffee Table (Large)

90cm

Corner Table



Details



Victoria

Features

- Vintage-era inspired colour and design, with curved legs and a walnut finish, that adds a classic charm to the space.
- Made of high-density plywood and a rubberwood underframe, this clean design, free of unnecessary details makes it easy to maintain.
- 24mm thick surface that can support up to 50 kgs.



Colour & Material

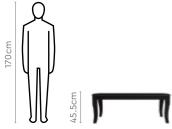
PLYWOOD + RUBBERWOOD



Measurements







Details

















goom interio

 $\overline{\mathbf{\Lambda}}$

Osaka

Features

- Great design meets top functionality with high loadbearing capacity of 40 kgs.
- Inspired by a love for simplicity and the orient, this beautiful piece comes with large dual access open storage and a niche on the side for display.
- Body panels are made of 1.8cm thick prelaminated engineered wood, making it sturdy, durable, and a great choice for a living room.



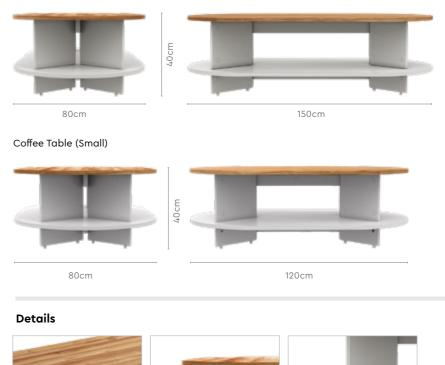
Colour & Material

ENGINEERED WOOD



Measurements

Coffee Table (Large)





Harmony

Features

- High load-bearing capacity of 40 kgs without compromise on design aesthetics.
- Minimalistic design with a combination of closed and open storage.
- Body panels are made of 1.8cm thick prelaminated engineered wood, making it sturdy and durable.
- The lamination cover is treated by a process of Melamine Impregnation, giving it superior abrasion and stain resistance.
- Fitted with superlative quality hardware, making it a built-to-last companion to your space.

Colour & Material

ENGINEERED WOOD

Proportion





Measurements



60cm Coffee Table (Small)











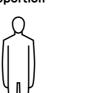








Proportion
















Click to Purchase 📜 Download PDF









Alita Pro

• Geometric shape in two-tone

swivel mechanism for easy

• Sleek and spacious but not

• Consists of two layers of open and closed storage for more display and usage. • Light weight for mobility.

a warm and earthy feel.

• Concealed storage with

accessibility.

as bulky.

brown and beige shades for

Features

112

goom interio

Download PDF

 $\overline{\mathbf{1}}$

Flicker V2

Features

- Symmetrical curved design at top and side.
- Made of Sheesham wood as a standalone construction.



Colour & Material

WOOD





and a state of the second

50cm

Measurements



SHEESHAM WOOD

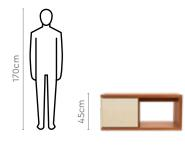



Measurements



44.5cm

Proportion





















Accord

114

goom interio

Tuxedo

Features

- The Tuxedo coffee and corner tables are round in design, uniquely resembling a tuxedo.
- The natural oak-wood finish of the tabletop beautifully complements the collar with a matte black, powdercoated finish.
- The elegant understructure is reinforced by cross-member support, providing a robust yet lightweight base that facilitates easy cleaning.
- The metal legs and collar have a sleek design that works well in both small and large spaces.

Measurements

Coffee Table



80cm



Details



Click to Purchase 📜 $\overline{\mathbf{\Lambda}}$ Download PDF

Features

- Accord can up the style quotient of any living space.
- The modern, clean design exudes a fresh and airy ambiance.
- Versatile large span design in a neutral colour that can be styled with ease.
- High-gloss finish coupled with stainless steel legs.
- Open niche in a wooden finish for added utility, such as for additional storage or display units.



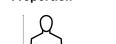
Colour & Material

WOOD



Measurements






Details









Colour & Material

ENGINEERED WOOD

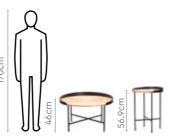
POWDER COATED METAL

Oak Veneer



















Corner Table





goom interio

Download PDF

 $\overline{\mathbf{1}}$

Diante

Features


- Concealed, spacious dual drawer that slides both ways for easy access on either side.
- Tabletop and drawer panel have similar marble finishes creating a near-monolithic look.
- design with a stone finish provides contrast and balance to any



Colour & Material

ENGINEERED WOOD

Proportion



Afyon & Black Ink

60cm



Details



Colour & Material

ENGINEERED WOOD



Cincinnati Walnut



60cm

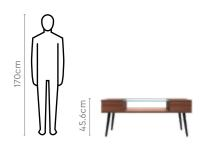
Measurements



110cm



Proportion







Features

- A sleek table with generous storage space suitable for various storage needs.
- Storage shelves on each end complement the central display space with toughened glass on top.
- The slender, matte black swagged legs taper downwards and add a playful, but elegant touch.



• The sturdy rectangular living space.







goom interio

 $\overline{\mathbf{\Lambda}}$

Click to Purchase 📜

Download PDF

Nefer

Features

- Inspired by the beauty of marble vases, this black-tinted tabletop harmoniously binds with the understructure in a marble finish.
- The bold use of curves creates interesting spaces for display and storage.
- Durable, toughened glass tabletop supported by high-quality craftsmanship built to last.

GLASS & ENGINEERED WOOD



Black Ink & Greystone Dark

60cm

Measurements





Features

Lean

- Asymmetry is at play in this modern design with curvaceous overhangs.
- The storage space comprises a deep, open shelf, a concealed, two-way drawer that slides lengthwise, and a décor space.
- Durable, sturdy structure designed to last long and build memories.



Colour & Material







59.5cm

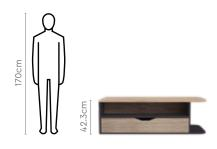








Proportion





Colour & Material

Proportion















120cm




Pair with

 \rightarrow Pg 154

Nefer **Corner Table**





Ontar

• The timeless beauty of

• The luxurious-looking

casual family dining.

• Castors facilitate easy

living space.

storing books.

movement around the

• An open shelf, parted along

the length creates space for

white marble meets today's

need for high functionality.

tabletop is large enough for party snack times and

Features

120

goom interio

 $\overline{\mathbf{\Lambda}}$

Click to Purchase 📜

Download PDF

Silv


Features

- The brown-tinted tabletop made of toughened glass aesthetically overhangs a niche shelf creating a tiered look.
- The bottom structure flaunts ample storage with concealed drawers and display spaces on both sides.
- Strong, sturdy body with Cinnamon wood finish adds durability and warmth.



Colour & Material

ENGINEERED WOOD



Afyon & Black Ink

Measurements



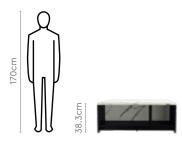


92.5cm

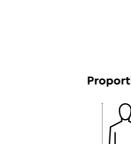




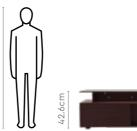
Proportion







Proportion





ENGINEERED WOOD

Colour & Material





60cm

Measurements



Details







Download PDF






Pair with







goom interio

 $\overline{\mathbf{\Lambda}}$

Click to Purchase 📜

Download PDF

Luna

Features

- A minimalistic design with a harmonious play of gentle curves, arcs, and lines.
- Elegant marble-patterned tabletop in high-gloss finish which is easy to maintain.
- Body panels are made of strong high-quality wood that is durable and grows more beautiful with age.





Colour & Material

ENGINEERED WOOD

Proportion



Gordion & Palau Teak



Measurements



Details



Features

EOS

- Aesthetically designed with practical features for optimal organization.
- Storage comprises a generous open niche, display space, special shelf storage for items used regularly, and a dual drawer that slides open on both sides.
- Clear, toughened glass accentuates the warm Cinnamon panels.

Colour & Material





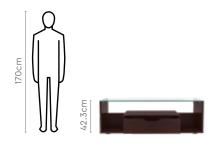









Proportion















Pair with

 \rightarrow Pg 158

Luna **Corner Table**





Travit

124

goom interio

Reson

Features

- Using the design principle of repetition, Reson combines the elements of wood and metal and the playful use of curves.
- Generous open storage space with an asymmetrical bottom shelf adds to the aesthetics.
- Fine craftsmanship with a sturdy structure and elegant finishes in warm, wood grain and black ink.



Colour & Material

ENGINEERED WOOD





Details







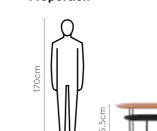




Measurements



Proportion





$\overline{\mathbf{1}}$ Download PDF

Features

- A unique blend of geometrically-split shelves contrasted with warm, wood-grain and ivory finishes.
- The minimalistic design inserts into any context and is built with quality craftsmanship to last long.
- Castors make movement easy.

Colour & Material

ENGINEERED WOOD



Measurements

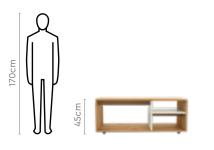


60cm



















Pair with

→Pg151

Reson **Corner Table**





Gracia

126

goom interio

Transpose V2

Features

- A coffee table that can transform into a dining/ study table.
- The top panel mounted with table lift-up mechanism allows it to convert into a multipurpose table.
- Tested locking mechanism keeps the tabletop secure in lifted position.

Colour & Material

ENGINEERED WOOD

Proportion

Brown

Cola Rain



Measurements



75cm





Details

Features

- Gracia beautifully blends the grace of black marble with captivating wood patterns, in a striking high-gloss finish that is easy to maintain.
- The design is sleek and linear with plenty of shelf storage space. A shelf each is accessible on three sides.
- The corner complementary unit hypes up the overall appeal of your living space.
- Built with meticulous craftsmanship to create a lasting impression.

Colour & Material

ENGINEERED WOOD



Measurements



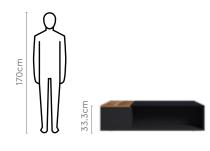
130cm




Pair with Gracia Corner Table



Proportion





Download PDF













for interio

Download PDF

 $\overline{\mathbf{1}}$

Vesta

Larch

Features

- The Larch is a stylish, round coffee table with elegantly designed tapering legs supporting a tabletop of tinted toughened glass.
- The round design softens the look of any living space and allows the table to fit well in tight spaces. The absence of corners makes it safe for families with kids.
- The understructure is made of strong Sheesham wood that is easy to clean and has lasting beauty.



Colour & Material

SHEESHAM WOOD AND GLASS



Mec



Features

- The tabletop of tinted, toughened glass lends elegance and sophistication to any living setting.
- The curved wooden edges softly define both ends and act as a safeguard for kids.
- High functionality with two level display space, open shelf, and closed storage.
- Stainless steel legs add elevation for easy cleaning.

Measurements







Proportion



























goom interio

Tetra 2.0



Features

- Sleek and compact, the Tetra 2.0 is an innovative coffee table with generous storage and an enchanting sense of balance.
- The two spacious drawers can be used to keep books, remotes, and other items, maintaining a clutter-free living area.
- The slender legs not only enhance the form but also provide stability.
- The combination of the rich wood tone and ash complements both light and dark interior designs.




70cm




Colour & Material

ENGINEERED WOOD



Forzaa



Features

- The Forzaa is an exquisitely designed coffee table with a subtle concavity that accentuates the tabletop, adding an elegant touch.
- The walnut finish gives a warm and inviting feel, while the industrial legs provide strong, stable, and durable support.
- Meticulously crafted, the • Forzaa combines style with functional space for enjoying snacks, gather with family and friends and making memories.

Colour & Material

WOOD







Measurements



Details













goom interio

Download PDF

 $\overline{\mathbf{1}}$

Jaxon Compact

Features

- The Jaxon Compact coffee table features a unique extendable tabletop that can be lifted.
- The walnut finish adds a warm and natural touch to the table, complementing various interior styles.
- Ample storage space to keep your essentials organized.
- Ideal for compact spaces, the table adapts to versatile needs - working, dining, or playing games.
- Understructure made of durable rubberwood.



Colour & Material

Proportion

ENGINEERED WOOD



Remini Walnut & Black Ink

60.4cm

Measurements



Details



Frappe

Features

- The Frappe coffee table, with its sleek black lacquer finish, adds a touch of elegance and modernity to any living space.
- Rounded edges are childfriendly, while the versatile design seamlessly fits with various interior styles.
- Whether used for holding drinks, décor, or work essentials, it blends style with practicality.
- Strong and durable rubberwood understructure ensures long-lasting stability.



Colour & Material

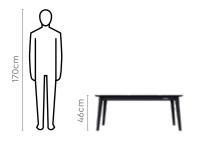
ENGINEERED WOOD







Proportion











 $\overline{\mathbf{\Lambda}}$

Download PDF







Pair with

→Pg161

Jaxon **Corner Table**







goom interio

Milee

Features

- The Milee coffee table is a stylish addition to any living room, designed for two users with an extendable lift-up feature.
- Easily transform the table to a functional surface for dining, working, or studying.
- Durable walnut-finished tabletop adds warmth and sophistication.
- Ample storage under the lift-up panel and center storage to stow away items or keep essentials organized.
- Sturdy rubberwood understructure ensures long-lasting use.

Colour & Material

ENGINEERED WOOD



Gordion & Belfort Oak

60.4cm

Measurements



Details





Features

- The Jaxon Large coffee table features an innovative lifttop design.
- Dual tabletops can be easily lifted, providing a versatile surface for two people, whether working, dining, or studying.
- Ample storage space keeps essentials organized.
- Rubberwood understructure ensures durability and longevity.
- Walnut finish adds a natural, warm touch, making it an elegant addition to any living space.

Colour & Material

ENGINEERED WOOD

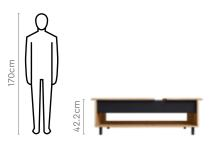


Measurements





Proportion



Details

134



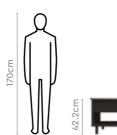








Proportion









 $\overline{\mathbf{\Lambda}}$

Download PDF







Pair with

→Pg162

Milee **Corner Table**







goom interio

Download PDF

 $\overline{\mathbf{1}}$

Orth

Features

- With a stylish combination of different finishes and rectangular shapes, the Orth coffee table is a versatile addition to any living room.
- The clear glass top adds a touch of class and a clean view of the display shelf below while making it easy to maintain and wipe away any spills without damage to the surface.
- The shelves are spacious and can accomodate many different kinds of items, books and utilities.

Colour & Material

ENGINEERED WOOD


Proportion

Sonoma Oak + Greystone Dark

45cm



Details



Milee Gazibo

Features

- The Milee Gazibo convertible coffee table transforms from a sleek coffee table into a spacious four-seater dining table with ease.
- Whether you need a surface for working, dining, or socializing, this table offers versatility.
- The high-gloss, scratch- and moistureresistant tabletop adds sophistication.
- Durable construction ensures long-lasting use.

Colour & Material

ENGINEERED WOOD



Measurements

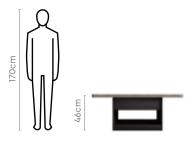


60cm





Proportion









Measurements













90cm

Pair with

→Pg163







• The Nebue coffee table has a

minimal and clean aesthetic

with simple shapes and lines

that can blend easily in a

• The wood finish adds a touch

tapered legs provide a playful

shape and durable materials

of sophistication and the

• The timeless look, sturdy

make it a long lasting

addition to any home.

variety of settings.

contrast.

Nebue

Features

138

goom interio

Download PDF

 $\overline{\mathbf{1}}$

Harmony

Features

- High load-bearing capacity without compromise on design aesthetics.
- combination of closed and open storage.
- Body panels are made of 1.8cm thick prelaminated engineered wood, making it sturdy and durable.
- Lamination cover is treated by a process of Melamine Impregnation, giving it superior abrasion and stain resistance.
- Superlative quality hardware used, making it a long-lasting addition to your space.

- Minimalistic design with a

Measurements

ENGINEERED WOOD

Colour & Material



Remini Walnut

45cm

Proportion



Colour & Material


ENGINEERED WOOD



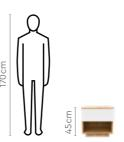
44.5cm 111cm







Proportion























goom interio

Download PDF

 $\overline{\mathbf{\Lambda}}$

Edward

Features

- · Sophisticated walnut finish, neat corners, and curved legs add an ethnic charm to spaces.
- Sturdy durable rubberwood understructure with high density premium finish plywood tabletop.

Colour & Material

RUBBERWOOD + PLYWOOD



60cm

Proportion





Pair with

Coffee Table →Pg108



Osaka

Features

- Great design meets top functionality with high loadbearing capacity of 40 kgs.
- Inspired by a love for simplicity and the orient, this beautiful piece comes with an open shelf at the bottom for display.
- Body panels are made of 1.8cm thick prelaminated engineered wood, making it sturdy, durable, and a great choice for a living room.

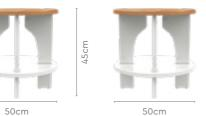


Colour & Material





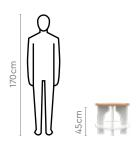
Measurements







Proportion

























goom interio

Splenda Pro

Features

- This luxe-looking corner table in dark wood makes an impressive statement, adding character to any space.
- The gloss-finished tabletop with a natural wood finish can be used to keep table lamps, magazines, and other display items.
- The rubberwood understructure provides stability and durability, making it an ideal choice for long-lasting furniture.
- Splenda Pro fits well with different interiors and also works in transitional spaces such as entryways.

RUBBERWOOD +

Colour & Material

ENGINEERED WOOD



Cappuccino

60cm







Meraki

Features

- Creative geometric shape is an ode to the principle of harmony which greatly influences the minimalistic design of the piece.
- Soothing warm shade of the table blends well in different décor themes seamlessly.
- Solid make and excellent timeless design.
- Its knockdown construction makes it easy to assemble and disassemble.
- Requires low maintenance and is easy to clean.

Colour & Material

ENGINEERED WOOD



Proportion



Details		
	THE OWNER WATER OF THE OWNER OWNER OF THE OWNER	
ALL PROPERTY OF		

60cm

Pair with

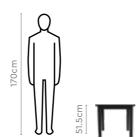
Measurements

60cm

Meraki Coffee Table →Pg105



Proportion















60cm



• Made with precision in urban

any space come alive.

• Its bright colour will enliven

design, the Vegas corner table

is a piece of art that can make

any interior. Place it amongst

monotones or other brightly-

Vegas

Features

144

goom interio

 $\overline{\mathbf{\Lambda}}$

Click to Purchase 📜

Download PDF

Allan

Features

- Tall, dark, and handsomelooking corner table with sleek tripod metal legs and a disc-shaped metal top.
- Ideal beside a sofa for easy access and less ground space, making it a good fit for corners as well.
- Legs have small bushes at the base to prevent floor damage and scratches.
- Being a neutral shade (black), it is easy to style with any décor or aesthetic.



Proportion



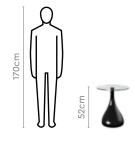




45cm

45cm

Proportion







coloured furniture. • The luxurious smooth finish of the base is made of fibre

glass reinforced plastic. • Tempered glass top is stronger and more durable than regular glass, making it

a safer choice for interiors.

• Small size doesn't always mean small strength. This petite table can withstand a weight of up to 20kgs.

Colour & Material

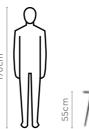
FIBREGLASS

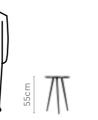
Black

MILD STEEL Matt Black

Colour & Material

39cm

















goom interio

Download PDF

 $\overline{\mathbf{1}}$

Troika

Features

- Troika, which means a team of 3 working together, was the name inspired by the functionality of the tripod legs that join together to support the top.
- Available in two heights and tabletop widths, that can be used individually or nestled together.
- Legs and top circumference made from metal with black powder coating, and engineered wood with Oak veneer tabletop, gives it a sleek and contemporary aesthetic.
- Easy to pair with existing interiors in a space and useful for a variety of functions.

Oak Veneer

Colour & Material

ENGINEERED WOOD

Corner Table (Large)

52.4cm

Measurements

POWDER COATED METAL





Emma

Features

- Inspired by its versatility, universal appeal, and calming tones, the name "Emma" was given to this lightweight corner table.
- Being a lightweight item, it is easy to relocate and style in a space as needed.
- Also includes a small drawer to keep knickknacks like catalogues, notepads, stationeries etc. for an added utility.

Colour & Material







Proportion








Proportion



Details















Corner Table (Small)





goom interio

Bloom

Features

- Bloom combines the cleancut visual appeal of a square design and a sleek, strong ebony understructure with curvaceous elements.
- The black unit takes up less space and works well with most interiors acting as a contrast with other furniture.
- Open storage made of powder-coated MS sheet with laser-cut floral pattern inscription.

Measurements

50cm



Skyline

Features

- Designed for the modern minimalist with a need for handy, compartmentalised storage.
- Tabletop of durable, toughened glass with a digitally back-printed Skyline pattern creates a sleek, modern look.
- A strong, knockdown construction built for longevity.

Colour & Material

ENGINEERED WOOD

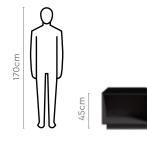


Measurements





Proportion

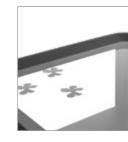







Proportion

























goom interio

Reson

Features

- The Reson corner table combines wood and metal, utilizing the design principle
- Curves and open storage space are complemented by elegant finishes in warm, wood grain and black ink.
- The asymmetrical bottom shelf for displaying décor enhances the aesthetic appeal.
- Reson's robust structure and vertex-free design makes it perfect for compact spaces between sofas or as a corner unit for living and bedrooms.





Details



Travit

Features

- The Travit corner table is a sophisticated blend of splits and contrasts designed to give your living space an open, airy feel and allow illumination to freely flow.
- The Remini Walnut and Royal Ivory finishes create a modern and contemporary mood. The visible wood grain adds to the overall serenity.
- Castors enable quick-shift and wall-park movements to make creative layouts with great ease.

Colour & Material

ENGINEERED WOOD





62.3cm	
.5cm	60cm

45

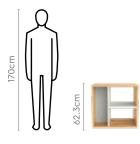




 \rightarrow Pg 124



Proportion















ENGINEERED WOOD & Black Ink

59.7cm



Click to Purchase 📜 $\overline{\mathbf{\Lambda}}$ **Download PDF**

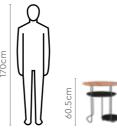








Proportion





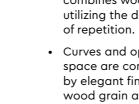




Colour & Material









136










59.7cm



Pair with







goom interio

EOS

Features

- The EOS corner table is artistically designed to pleasantly let the light in.
- The niche at the bottom is highlighted by a wood backdrop and can be used to display décor items.
- Clear, toughened glass accentuates the warm cinnamon panels that exude warmth and tranquillity.
- With its square-shaped design, the EOS corner table works well in compact spaces, giving a more open and illuminated look.



ENGINEERED WOOD

Proportion





Measurements





Click to Purchase 📜 $\overline{\mathbf{\Lambda}}$ Download PDF

1.8.46

Lean

Features

- The Lean corner table's modern design features a curvaceous overhang that creates captivating asymmetry.
- The unit with shelf storage features a durable and robust structure while remaining highly portable. The Lean's overhang and optimal height make it easy to work on a laptop.
- The chic combination of Pebble Stone and Silver Oak finishes with wood grain complement any interior.

Colour & Material

ENGINEERED WOOD



Silver Oak & Pebble Stone



Measurements

44.5cm

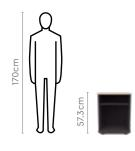








Proportion



























Pair with EOS Coffee Table

 \rightarrow Pg 122



goom interio

Silv

Features

- The Silv corner table is elegant, with a browntinted glass tabletop and open shelves that let light pass through gracefully.
- Sturdy and built to last, the rubber gaskets on legs ensure scratchfree movement when rearranging layout.
- The corner table can be wall-parked or arranged adjacent to the sofa sides.
- The cinnamon wood finish adds warmth to your living.

Measurements







Details





Nefer

Features

- The Nefer corner table makes a captivating statement with its blacktinted tabletop, elegantly curved design, and stunning marble finish.
- The combination of curved lines and spacious storage enhances its visual appeal.
- The toughened glass tabletop and fine-quality craftsmanship ensures durability.
- Inspired by the beauty of marble vases, the Nefer will be the centre of attraction in any living room setting.

Colour & Material

GLASS & ENGINEERED WOOD



Black Ink & Greystone Dark



Measurements



33cm

33.2cm



Nefer **Coffee Table**

Pair with


→Pg119







Proportion



Colour & Material ENGINEERED WOOD

Proportion



Cinnamon



















Pair with Silv Coffee Table → Pg 121





goom interio

 $\overline{\mathbf{\Lambda}}$

Click to Purchase 📜

Download PDF


10.0

Ontar

- The Ontar corner table instantly captivates the eye, boasting a stunning white glossy, marble pattern.
- The strong and square corner table is made with excellent craftsmanship and is built for longevity. Castors facilitate easy movement.
- The open shelf can be used as a display space or for storing books.
- The timeless marble finish makes this corner table an ever-trendy addition to any living space.

Colour & Material

ENGINEERED WOOD



Afyon & Black Ink

45.5cm



Details



Davy

Features

- The Davy is a stylish corner table with a toughened glass tabletop, display space, and shelf storage.
- The Cincinnati Walnut finish with its warm wood patterns adds a touch of charm.
- The distinctive box-shaped design is complemented by the tapered legs with a sleek matte black finish, creating a sleek silhouette.
- Easy to move around, the • Davy is an aesthetically pleasing addition to your living space.



Colour & Material

ENGINEERED WOOD



Measurements














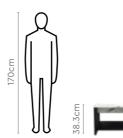
Proportion

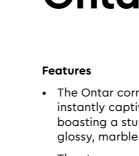






Proportion







Measurements
















45.5cm





Ontar Coffee Table →Pg120





goom interio

Gracia

Features

- The Gracia corner table has a glossy finish that highlights the beautiful grain patterns of wood, creating an elegant and warm appearance.
- Aesthetically designed with two open shelves and a slim, vertical shelf with a black backdrop for displaying décor.
- Superior-quality craftsmanship that will withstand the test of time. The table can be wall-parked or positioned adjacent to a sofa.

Colour & Material

ENGINEERED WOOD



Parlak & Black Ink

Measurements

40cm



Details





Luna

Features

- The Luna is a rectangular corner table with gentle curves, arcs, open shelves, and graceful crescent legs.
- The marble-patterned tabletop with a glossy finish is easy to clean and maintain.
- The two open shelves provide convenient access to items.
- Body panels are made of durable, high-quality wood.
- The sophisticated design elevates the overall elegance of your living space.

Colour & Material

ENGINEERED WOOD



Gordion & Palau Teak

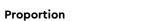
Measurements

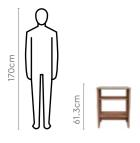













Details


















60cm

Pair with



Gracia Coffee Table \rightarrow Pg 126



Frappe

• The Frappe corner table's

sleek, compact design is

a space-saving solution,

offering additional surface

space without overwhelming

The sleek black NC lacquer

finish adds a modern touch.

ensure long-lasting durability.

Black

• High-quality MDF and rubberwood construction

• Its minimalist look blends

easily with any décor.

• Can be used as a coffee

table, side table, or worktable in any room.

Colour & Material

ENGINEERED WOOD

Features

your room.

160

Measurements

goom interio

Jaxon

Features

- Innovative in design, the Jaxon corner table features a removable panel and compartments for cable organization.
- Keep a clutter-free workspace with all your cords neatly hidden while still easily accessible.
- Tabletop provides surface area to keep knick-knacks or décor items.
- Sleek and modern look with walnut finish complements a variety of interior styles.

Measurements

Colour & Material

ENGINEERED WOOD



Remini Walnut & Black Ink

60cm



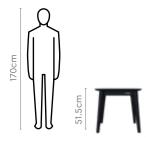











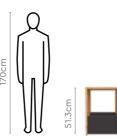




and a second

















Pair with

Jaxon Compact Coffee Table

 \rightarrow Pg 133





goom interio



Orth

Features

- A compact corner table in a combination of glass and wood in two stylish contrasting finishes.
- The two shelves can be used for storing and displaying decorative items and knick-knacks.
- The corner table can be placed against the wall or independantly, making it flexible to different kinds of room layouts.



Colour & Material

ENGINEERED WOOD




Greystone Dark



45cm



Details



Milee

Features

- The Milee is a stylish and functional corner table with innovative functionality.
- Removable panel and compartments keep cables and cords organised and out of sight.
- The side/removable panel offers ample storage space for essentials.
- The sleek and modern design adds sophistication to your living space.
- Durable construction ensures long-lasting use.

Colour & Material

ENGINEERED WOOD



Gordion &

Belfort Oak



36cm

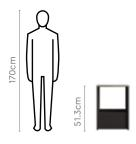



Measurements

Pair with Milee Coffee Table \rightarrow Pg 135



Proportion







Sonoma Oak +





















Pair with Orth Coffee Table

 \rightarrow Pg 137



Nebue

arrangements.

• With a wood finish having

visible wood grain combined

with contrasting tapered legs,

this table adds an element of charm to your living space.

Features

164

goom interio

Cache

Features

- Elegance and simplicity blend in the Cache design with its wood grain finish and solid grey panels.
- Spacious drawers provide organised storage for clothes, towels, linen, or tablecloths.
- The 5-drawer chest is ideal for bedrooms, living rooms, or dining areas.
- Black angular legs allow for easy, thorough ground cleaning.





Measurements



Details

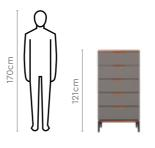
Colour

Grey & Walnut

Material

ENGINEERED WOOD

Proportion



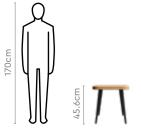

















Colour & Material

ENGINEERED WOOD





Measurements







making it adaptable to different kinds of décor. • It is portable and can be quickly and easily moved around based on the requirement in flexible room

• The Nebue corner table has a

simple and minimal silhouette,













goom interio

Download PDF

 $\overline{\mathbf{\Lambda}}$

Flicker V2

Features

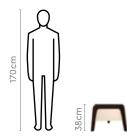
- · Carcass made of Sheesham wood and open towers for display.
- Can accommodate up to a 45-inch TV.
- Decorative shutter with carvings enhance the aesthetic appeal.
- A mix of open and concealed storage for your storage needs.

Colour & Material

SHEESHAM WOOD + ENGINEERED WOOD













Details



Pair with





wood products



Proportion

SHEESHAM WOOD








Measurements

45cm

Details



Opulent Advance

Features

- Luxurious aesthetic with clean-lined form and shape of the unit.
- Sturdy Sheesham wood frame and legs, along with a tempered glass top.
- Easy to maintain, with ample ground clearance for cleaning.
- Versatile glass top in a neutral colour and contrasting darker legs in walnut shade.
- Comes equipped with three big drawers for additional storage.



 $\overline{\mathbf{1}}$



Download PDF





180cm



Pair with

Flicker V2 Coffee Table →Pg113



Meraki Series

168

goom interio

 $\overline{\mathbf{\Lambda}}$

Click to Purchase 📜

Download PDF



Measurements

Features

- Perfect home for media essentials in the PLT make of the Meraki Display Unit.
- Cleverly designed with a curved detail at the lower rear side to account for wall skirting.
- Premium laminate finish rounds out the elegant look of this display unit, making a great match for traditional and modern décor styles.
- Closed shelves of the display unit are a stylish solution to storage problems, ideal to organise books or movie collections.
- Create the whole Meraki Entertainment Unit by adding the Meraki TV Unit and Bookcase.

Colour & Material

ENGINEERED WOOD

Brown & Beige

In the set





Media Unit

Table

→Pg105





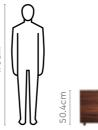




56cm

Details





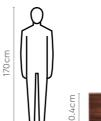


Media Unit

Details





















180.4cm

goom interio

Display Expo Small

Features

- Durable media unit made from quality materials with excellent fit and finish, in a classic design with contemporary aesthetics.
- Perfect solution for compact as well as large living rooms.
- All carcass panels are made of PLT, fitted with Hettich overlay hinges, metal handles, and tempered glass shutters.



Colour & Material

ENGINEERED WOOD



Cherry Shade

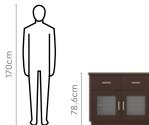








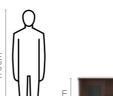
Proportion















Display Expo Large

Features

- Durable media unit made from quality materials with excellent fit and finish, in a classic design with contemporary aesthetics.
- Economical solution for compact as well as large living rooms.
- All carcass panels are made of PLT, fitted with Hettich overlay hinges, metal handles, and tempered glass shutters.

Colour & Material

ENGINEERED WOOD

Cherry Shade

Measurements





CARCHINE THE MERINE











40cm









Click to Purchase 📜 $\overline{\mathbf{\Lambda}}$ Download PDF





171



Click to Purchase $\overline{\mathbf{\Lambda}}$ Download PDF



120cm







goom interio

 $\overline{\mathbf{\Lambda}}$

Click to Purchase 📜

Download PDF

Display Media Unit 2

Features

- Contemporary media unit in a classic design, made from durable materials with excellent fit and finish.
- Value-for-money solution for compact as well as large living rooms.
- All carcass panels are made of PLT, fitted with Hettich overlay hinges, metal handles, and tempered glass shutters.
- The unit can be used to store DVDs, media components, or books.
- Two spacious drawers form the base for storing knick-knacks.



Colour & Material

ENGINEERED WOOD



Measurements

174.

40cm



Features

Display Media Unit 1

- Classic design media unit with contemporary aesthetics made from quality materials, and with excellent fit and finish.
- Durable and economical solution for compact as well as large living rooms.
- All carcass panels are made of PLT, fitted with Hettich overlay hinges, metal handles, and tempered glass shutters.
- Can be used to showcase valuable china, décor items, or house a personal library.
- The drawer is a handy and closed storage space.



Colour & Material ENGINEERED WOOD

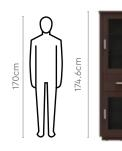
Cherry Shade







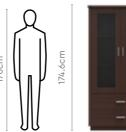
Proportion















173



$\overline{\mathbf{\Lambda}}$ Download PDF





89cm







Celestine V2

174

goom interio

Download PDF

 $\overline{\mathbf{1}}$

Sparkle

Features

- Durable contemporary design with excellent fit and finish, and minimal yet lavish aesthetic.
- Effective wire management at the centre, and transparent glass shutters with hinges.
- One deep drawer on roller sides for additional storage, plus open and concealed spaces for multi-use display options.
- Wide view angle for better TV viewing from the corner.
- Ideal for compact spaces.

Colour & Material

ENGINEERED WOOD



40cm

Measurements



Colour & Material

Features

•

• The Celestine V2 with its

sleek, geometric design

and dual-toned wooden

Beautify the unit with your

favourite décor items and

elevation from the ground

make it easy to maintain.

• Designed for long-lasting

enjoyment, the unit accommodates up to a

45-inch flat TV screen.

tuck knick-knacks away behind closed storage.

• A smooth finish and

finish easily captures

visual interest.

ENGINEERED WOOD

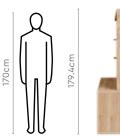


Measurements






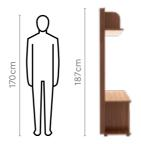
Proportion





















135cm





for interio

 $\overline{\mathbf{\Lambda}}$

Click to Purchase 📜

Download PDF

Shoe Cabin

Sienna

Features

- Value for money without compromising on design and build quality.
- Minimal design with contemporary aesthetics.
- Thoughtfully-designed proportions, a compact solution for urban homes.
- Warm wood finish with warm grey laminate, adding to the classic feel.
- Set consists of a TV unit, display unit, media unit, and a shoe cabinet, thus offering a complete living room solution in an economical price point.



Colour & Material

WOOD

Cinnamon & Warm Grey

Sienna Series Display Unit Set

TV Unit

In the set



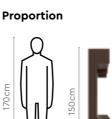
Media Unit





Colour & Material





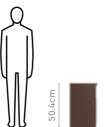


Measurements

TV Unit

Details





Proportion



Media Unit

Details



177













 $\overline{\mathbf{\Lambda}}$

Click to Purchase 📜

Download PDF

Alessa


Features

- Home entertainment centre ideal for urban homes with a taste for finer things in life, with the promise of Godrej quality and durability.
- A neo-modernistic product range that truly stands apart, and breaks the modernism trend of straight edges and sharp lines.
- Wide and with a large surface and storage space, the smooth curves project a feeling of a luxurious unit.
- Can accommodate a TV up to 70 inches.
- Unlimited combinations with all the units.

Colour & Material

ENGINEERED WOOD





In the set

Alessa Series Display Unit Set

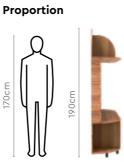
Display Unit



Media Unit



Alessa Series Display Unit Set



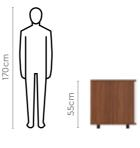
Measurements TV Unit



Details



Proportion



Media Unit



Details



grow interio



Display Unit





 $\overline{\mathbf{\Lambda}}$


Click to Purchase 📜

Download PDF

Osiris

Features

- All-in-one solution, as a media unit plus display unit with concealed and open storage.
- Minimal design and details that are timeless, adaptable, and elegant.
- Sleek gold finish legs and sturdy structure.
- High-quality LED lights create transcendent lighting, which amplifies the beauty of showpieces and display items.
- High-quality hardware and toughened glass.



Colour & Material

ENGINEERED WOOD



In the set

TV Unit

Osiris Series Display Unit Set

Display Unit



Media Unit



Osiris Series Display Unit Set

Colour & Material

ENGINEERED WOOD

Measurements

TV Unit





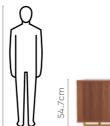
Proportion



Details



Proportion

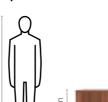


Media Unit



Details







47cm





Display Unit



240.2cm







180.2cm



goom interio

Senate

Features

- Contemporary home entertainment range in a symmetric design, balanced well with material finishes and thoughtfully-placed warm lights.
- The wooden finish and warm white PVC foil shutters add to the aesthetics of a stylish living room set up, consisting of a TV unit, display unit, and a media unit.
- The sturdy TV unit offers concealed wire management that can fit up to a 65-inch TV.
- The media unit is a perfect solution for clean, minimal aesthetics, with 1800mm surface length with fussfree wire management and push-to-open drawers.
- High-quality hardware used for hinges, ball slides, cam fasteners, dowels, levellers, making it a durable addition to your home.



ENGINEERED WOOD





In the set

Senate Series Display Unit Set

TV Unit

Display Unit



Media Unit





Senate Series Display Unit Set

Colour & Material ENGINEERED WOOD









Ш





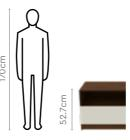
Measurements

Proportion





Proportion



Media Unit



Details








Display Unit











goom interio

Europa

Features

- Home entertainment centre designed to cater to the refined aesthetics of urban homes, with the promise of Godrej quality and durability.
- Add minimal, contemporary aesthetics that combine simple forms that blend into both modern and traditional homes.
- The media unit offers an optimum viewing angle, has a wire management provision, and with its elevated height, gives better access and more storage space.
- Display unit and TV unit have • high quality hardware, and come with versatile multi-use open displays and concealed storage.



Colour & Material

ENGINEERED WOOD



Europa Series Display Unit Set

In the set

TV Unit

Display Unit




Media Unit





Europa Series Display Unit Set

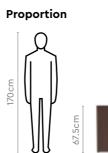
Proportion





Details







48.6cm

Details





goom interio



Display Unit









150.4cm



 $\overline{\mathbf{1}}$

Click to Purchase 📜

Download PDF

Chamber

Features

- Durable contemporary design with effective wire management at the centre.
- Six deep drawers for storage on roller slides for smooth movement.
- Open and concealed spaces for display options.
- With provision to display the TV on the wall or on the panel.
- Ideal for larger spaces.



Colour & Material

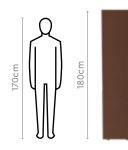
ENGINEERED WOOD



Measurements



Proportion







Available in 600 locations in India.

North: Delhi, Chandigarh, NCR, Lucknow South: Chennai, Bengaluru, Hyderabad, Kochi West: Mumbai, Ahmedabad, Bhopal, Pune East: Kolkata, Bhubaneswar, Guwahati, Patna

Godrej and Boyce Manufacturing Company Ltd. (a part of Godrej Enterprises Group) CIN: U28993MH1932PLC001828 Godrej Interio Pirojshanagar, Vikhroli, Mumbai 400079, India. Toll Free Number: 1800 209 5511 Email: interiooffice@godrej.com www.godrejenterprises.com www.godrejinterio.com

B2CHMERNGECOCT24

godrejinterio.com





Indian Sleep **Products Federation** Member of Indian Sleep **Products Federation**



Marksmen Daily Most Preferred Brand 2022



Marksmen Daily Most Trusted Brands of India 2024-2025



INDIA'S CHAMPIONS

India's Retail **Champions Awards** Champion 2024



An initiative by Godrej Interio, the first Indian furniture company with GREENGUARD certified products.

MODULAR FURNITURE . DESKING . SEATING . STORAGE . INTERIORS . LAB . HEALTHCARE . HOME

Follow us on /godrejinterio





The GREENGUARD Certification Program gives assurance that products designed for use in indoor spaces meet strict chemical emission limits, which create healthier interiors. The certification qualifies for LEED credits and IGBC credits.



Franchise India Retail Brand of the Year 2022 Speciality/Furniture Retail Category



The Economic Times Best Brands[®] 2022



Marksmen Daily Brand Of The Year 2023-2024



ET Now Iconic Brands of India 2024

In keeping with the Godrej policy of continuous development and improvement, the design, dimension and specification may be updated without prior notice or obligations. Form, Colour and Finish of product in this document are representative of design intent and may vary from actual. Colour options depicted in this catalogue are as close to what modern printing processes allow. All dimensions are in 'cm' and are subject to commercial tolerance. Our products are meant for indoor use only.